Risk factors for prelacteal feeding in sub-Saharan Africa: a multilevel analysis of population data from twenty-two countries

Anselm S Berde* and Hilal Ozcebe

Institute of Public Health, Hacettepe University, 06100 Sihhiye, Ankara, Turkey

Submitted 14 October 2016: Final revision received 13 March 2017: Accepted 15 March 2017: First published online 26 April 2017

Abstract

Objective: To examine the risk factors of prelacteal feeding (PLF) among mothers in sub-Saharan Africa (SSA).

Design: We pooled data from Demographic and Health Surveys in twenty-two SSA countries. The key outcome variable was PLF. A multilevel logistic regression model was used to explore factors associated with PLF.

Setting: Demographic and Health Surveys in twenty-two SSA countries.

Subjects: Mother–baby pairs (n 95 348).

Results: Prevalence of PLF in SSA was 32·2%. Plain water (22·1%), milk other than breast milk (5·0%) and sugar or glucose water (4·1%) were the predominant prelacteal feeds. In the multivariable analysis, mothers who had caesarean section delivery had 2·25 times the odds of giving prelacteal feeds compared with mothers who had spontaneous vaginal delivery (adjusted OR = 2·25; 95% CI 2·06, 2·46). Other factors that were significantly associated with increased likelihood of PLF were mother's lower educational status, first birth rank, fourth or above birth rank with preceding birth interval less than or equal to 24 months, lower number of antenatal care visits, home delivery, multiple birth, male infant, as well as having an average or small sized baby at birth. Mothers aged 20–34 years were less likely to give prelacteal feeds compared with mothers aged ≤ 19 years. Belonging to the second, middle or fourth wealth quintile was associated with lower likelihood of PLF compared with the highest quintile.

Conclusions: To achieve optimal breast-feeding, there is a need to discourage breast-feeding practices such as PLF. Breast-feeding promotion programmes should target the at-risk sub-population groups discovered in our study.

Keywords Prelacteal feeding Sub-Saharan Africa Breast-feeding Countries

Nutrition in the early years of life plays a significant role in infant growth, development and survival, with implications for future adult health as well^(1–3). Suboptimal breast-feeding is responsible for 45 % of neonatal infectious deaths, 30 % of diarrhoeal deaths and 18% of acute respiratory deaths⁽⁴⁾ among children under 5 years of age; however, globally, only about 36% of infants less than 6 months old are exclusively breast-feeding practices such as early initiation of breast-feeding and EBF are the key and easiest interventions to reduce child death and morbidity^(6–8). These interventions are particularly important in sub-Saharan Africa (SSA), where neonatal, infant and child mortality as well as malnutrition continue to be major health issues⁽⁹⁾.

Prelacteal feeding (PLF) is a key contributor to suboptimal breast-feeding practices because the provision of prelacteal feeds to newborns constitutes a barrier to early initiation of breast-feeding and EBF^(10,11). In addition, PLF disrupts the mother–baby dyad, causes stress in both the mother and the

baby, interferes with the baby's suckling and exposes the baby to risk of infection^(10,12–14). Furthermore, prelacteal feeds have been proved to have fewer nutrients and immunological components compared with breast milk⁽¹⁵⁾.

Some studies have been carried out in SSA and other parts of the world aimed at identifying factors that influence PLF^(10–13,15). These existing studies suggest a relationship between PLF and various background sociodemographic and maternal/child factors such as mother's age, mother's educational status, wealth quintile, sex of the child and maternal health-service utilization^(10–13,15–17). However, there is a paucity of studies identifying the determinants of PLF at the individual and country levels. Identifying predictors of PLF at various levels will play a key role when planning polices and interventions aimed at reducing PLF rates and promoting optimal breast-feeding practices such as EBF and early initiation of breast-feeding. Our study aimed to examine the risk factors of PLF among mothers in SSA, as well as explore country-level variation in PLF rates.



Methods

Data source

We used pooled data from the Demographic and Health Survey programme in twenty-two SSA countries (Table 1). The pooled data have a hierarchical structure with individuals nested within countries. Our analysis was restricted to the last-born children born in the two years preceding the survey. The survey years in our study ranged from 2010 to 2014 and the sample size ranged from 1951 in Namibia to 11767 in Nigeria.

Dependent variable

The key outcome variable, PLF rate, was defined as giving the baby anything to drink other than breast milk in the first three days after delivery. This definition was according to the survey⁽¹⁸⁾.

Explanatory variables

We grouped individual-level explanatory variables into two categories, namely sociodemographic characteristics and clinical factors. Sociodemographic variables included the following. Mother's age at birth was grouped into \leq 19 years, 20–34 years and \geq 35 years (reference category (ref.) = \leq 19 years). Mother's education was classified into no education, primary, and secondary or above (ref. = secondary or above). Mother's occupation was grouped into non-working and working (ref. = non-working). Household wealth index was based on wealth quintiles,

with the first (lowest) quintile being the poorest, then the second, third (middle), fourth and fifth (highest) quintile being the richest (ref. = highest). Place of residence was grouped into urban and rural (ref.=urban). Birth rank and interval was categorized into: 1st birth rank; 2nd-3rd birth rank, interval ≤24 months; 2nd-3rd birth rank, interval > 24 months; \geq 4th birth rank, interval \leq 24 months; and \geq 4th birth rank, interval > 24 months (ref. = \geq 4th birth rank, interval > 24 months). Sex of the child was categorized into female and male (ref. = female), while size of the child at birth was grouped into average, small and large (ref. = large). The clinical explanatory variables considered in the study included: number of antenatal care (ANC) visits, categorized into 0, 1–3 and ≥ 4 (ref. = ≥ 4 ANC visits); place of delivery, grouped into home and health facility (ref. = health facility); mode of delivery, categorized into spontaneous vaginal delivery and caesarean section (ref. = spontaneous vaginal delivery); and birth status, grouped into single birth and multiple birth (ref. = single birth).

In addition to the individual mother/baby-level characteristics, we also included contextual country-level factors; these included total health expenditure as a percentage of gross domestic product, adult female literacy rate and proportion of women in the country who delivered at a health facility. The proportion of women with a health facility delivery was derived from relevant individual-level data, while total health expenditure and adult female literacy rate were obtained from the World Bank database⁽¹⁹⁾.

Table 1	The Demographic and	Health Surveys from	sub-Saharan African	countries included ir	the present study

		No. of lost hown shildware		Prelacteal feeding†		
Country	Survey year	No. of last-born children under 2 years of age*	n	%		
Burkina Faso	2010	5784	2135	36.1		
Benin	2011	4827	872	18·1		
Burundi	2010	2976	228	7.4		
Democratic Republic of the Congo	2013	7133	736	10.5		
Congo Brazzaville	2011	3716	1172	36.6		
Côte d'Ivoire	2011	2954	1925	67·0		
Ethiopia	2011	4148	1175	27.2		
Ghana	2014	2291	335	15.1		
Gambia	2013	3392	557	16·9		
Guinea	2012	2738	1638	59.8		
Kenya	2014	3760	542	15.5		
Liberia	2013	2986	265	10.2		
Mali	2012	3848	813	21.1		
Malawi	2010	7567	191	2.5		
Mozambique	2011	4475	270	5.7		
Nigeria	2013	11767	7147	60.5		
Niger	2012	4668	2497	49.5		
Namibia	2013	1951	190	10.3		
Sierra Leone	2013	4449	971	21.2		
Тодо	2013	2725	315	12.0		
Zambia	2013	4836	198	4·1		
Zimbabwe	2010	2357	311	13.1		
All		95 348		32.2‡		

*Unweighted cases.

†Individual countries' sample weights, n and %.

‡Based on pooled sample weights, derived from women's individual weights and population size of women aged 15-49 years in the respective countries.

Prelacteal feeding in sub-Saharan Africa

Although it would have been desirable to include other sociodemographic and clinical covariates, this was hindered by the lack of comparative data with regard to those variables. For example, some types of religious groups were predominant in some countries and almost non-existent in others.

Statistical analysis

Sample characteristics are given as unweighted case numbers and percentages, whereas overall PLF prevalence in SSA and PLF distribution by different explanatory variables are reported as weighted percentages based on women's individual weights and population size of women aged 15-49 years in the respective countries⁽²⁰⁾. The χ^2 test and logistic regression were performed to determine unadjusted associations of sociodemographic characteristics and clinical factors with PLF status in SSA. Due to the hierarchical structure of the data with 95348 mother-baby pairs nested within twenty-two countries, for the multivariable analysis we applied a multilevel logistic regression to explore factors associated with PLF using MLwiN multilevel software; mother-baby pairs made up the first level while countries constituted the second level. Parameter estimates using MLwiN were based on the second-order predictive (or penalized) quasi-likelihood (POL) procedure.

The proportion of the variance in PLF due to differences between countries, the intra-country correlation coefficient, was calculated as: $\rho_u = \sigma_u^2 / (\sigma_u^2 + \sigma_e^2)$, where σ_u^2 is the total variance at country level and σ_e^2 is the total variance at the individual mother–baby pair level.

In the multilevel logistic regression models, the level one residuals, e_{ijk} , were assumed to follow a standard logistic distribution with mean of 0 and variance $\sigma_e^2 = \pi^2/3$, where $\pi = 3.1416^{(21)}$.

In the present paper we used country-level residuals to explore country-level variations in PLF by constructing simultaneous 95% CI using caterpillar plots. The width of the interval to achieve a 5% significance was set at $1.39\sigma^{(22)}$. Countries whose CI did not overlap were considered significant at the 5% level. The simultaneous CI were constructed before and after controlling for sociodemographic and clinical factors.

Results

Study population

Tables 2 and 3 show descriptive statistics for the pooled sample of mother–baby pairs. A larger proportion of mothers belonged to the age group of 20–34 years (69·1%). Nearly 45% of mothers had no education and approximately 72% of mothers resided in rural areas. The highest proportion of deliveries was in health facilities (62·1%). Male and female children were more or less equal in the sample.

Prevalence of prelacteal feeding and types of prelacteal feeds in sub-Saharan Africa

Table 1 shows the overall prevalence of PLF based on pooled sample weights, derived from women's individual weights and population size of women aged 15–49 years in the respective countries, as well as the prevalence of PLF in each of the twenty-two SSA countries based on individual countries' sample weights. The overall PLF prevalence in SSA was 32.2%, while PLF prevalence was noted to be highest in Côte d'Ivoire (67.0%) and Nigeria (60.5%) and lowest in Zambia (4.1%) and Malawi (2.5%).

Table 4 shows the types of prelacteal feeds given in SSA. Overall, plain water (22.1%) was predominantly given in SSA, 5.0% of mothers gave milk other than breast milk while 4.1% gave sugar or glucose water. Gripe and honey were among the least administered prelacteal feeds. Table 4 also shows the distribution of the major types of prelacteal feeds in each of the twenty-two SSA countries based on individual countries' sample weights. Milk other than breast milk was predominantly given in Congo Brazzaville and Niger (both 14.4%) and was least administered in Malawi, Liberia and Burkina Faso. On the other hand, plain water was frequently given in Côte d'Ivoire (58.8%) and Nigeria (53.1%) and least given in Malawi and Zambia. Sugar or glucose water was predominantly given in Niger (14.3%) and Guinea (13.6%); however, it was least administered in Malawi and Mozambique.

Descriptive, unadjusted associations with prelacteal feeding status in sub-Sabaran Africa

Tables 2 and 3 in addition show the associations between PLF and explanatory variables in SSA overall based on pooled sample weights, derived from women's individual weights and population size of women aged 15–49 years in the respective countries. The highest rate of PLF was observed among mothers in the following categories: age group \leq 19 years, no education status, working status, lowest wealth quintile, living in rural areas, having \geq 4th birth rank and preceding interval \leq 24 months, having a male child, mother's perception of baby's size at birth to be small, not receiving ANC visits, place of delivery being home, having spontaneous vaginal delivery and multiple birth.

Multivariable analysis

Table 5 shows the adjusted associations between PLF and explanatory variables. After full adjustment (model 2), the odds of PLF was significantly lower for mothers aged 20–34 years compared with younger mothers in the age group \leq 19 years. Mothers with lower educational status (no education and primary educational status) were significantly more likely to give prelacteal feeds compared with mothers having secondary or above educational status. Furthermore, belonging to the second, middle or fourth household wealth quintile was associated with significantly lower likelihood of PLF compared with the

	Tota	al*		PLF	Crude odds*			
Characteristic	п	%	%†	P value‡	OR	95 % CI	P value	
Mother's age at birth (years)								
≤19	14994	15.7	37.3	<0.001		Ref.	Ref.	
20–34	65915	69·1	30.9		0.84	0·81, 0·88	<0.001	
≥35	14 439	15.1	33.4		0.91	0.86, 0.96	<0.001	
Mother's education								
No education	42797	44.9	42.5	<0.001	1.82	1.75, 1.89	<0.001	
Primary	29 630	31.1	22.2		0.78	0.74, 0.81	<0.001	
Secondary or above	22 906	24.0	26.2			Ref.	Ref.	
Mother's occupation			-					
Non-working	33 357	35.4	32.0	<0.001		Ref.	Ref.	
Working	60 905	64·6	32.3		0.98	0.95, 1.01	0.126	
Wealth index	00000	010	02.0		0.00	000,101	0 120	
Lowest	23616	24.8	39.1	<0.001	1.22	1.16, 1.28	<0.001	
Second	20770	21.8	34.7		1.13	1.08, 1.19	<0.001	
Middle	19045	20.0	30.4		1.01	0.96, 1.06	0.691	
Fourth	17 245	18.1	28.0		0.98	0.93, 1.04	0.528	
Highest	14672	15.4	26.5		0.00	Ref.	Ref.	
Place of residence	14072	13.4	20.0			nei.	nei.	
Urban	26913	28.2	29.7	<0.001		Ref.	Ref.	
Rural	68 435	20·2 71·8	29.7 33.3	<0.001	1.13			
	08435	71.0	33.3		1.13	1.09, 1.17	<0.001	
Combined birth rank and interval	10 700	007	00 5	.0.001	0.00	0.05 1.00	0.005	
1st birth rank	19700	20.7	33.5	<0.001	0.99	0.95, 1.03	0.605	
2nd–3rd birth rank, ≤24 months	5785	6.1	32.1		0.96	0.90, 1.02	0.170	
2nd–3rd birth rank, >24 months	26837	28.2	29.0		0.83	0.80, 0.86	<0.001	
≥4th birth rank, ≤24 months	6871	7.2	33.9		1.07	1.01, 1.14	0.017	
≥4th birth rank, >24 months	35 974	37.8	33.5			Ref.	Ref.	
Sex of child								
Male	48248	50.6	32.6	<0.001	1.02	1.00, 1.06	0.106	
Female	47 100	49.4	31.8			Ref.	Ref.	
Child's size at birth								
Large	37 236	39.7	30.5	<0.001		Ref.	Ref.	
Average	41 417	44·1	31.7		1.01	0.98, 1.04	0.554	
Small	15254	16.2	37.9		1.33	1.28, 1.39	<0.001	

Table 2 Characteristics of last-born children under 2 years of age and children who received a prelacteal feed, by demographic and socio-economic characteristics, in twenty-two sub-Saharan African countries, 2010 to 2014

PLF, prelacteal feeding; Ref., reference category.

*Unweighted.

+Based on pooled sample weights, derived from women's individual weights and population size of women aged 15-49 years in the respective countries. $\ddagger P$ value was based on Pearson's χ^2 .

Table 3 Characteristics of last-born children under 2 years of age and children who received a prelacteal feed, b	у
clinical factors, in twenty-two sub-Saharan African countries, 2010 to 2014	

	Tota	ıl*	PLF			Crude odds*		
Characteristic	n	%	%†	P value‡	OR	95 % CI*	P value	
No. of antenatal care visits								
0	11717	12.5	47.4	<0.001	2.91	2.79, 3.03	<0.001	
1–3	33 286	35.6	27.4		1.06	1.03, 1.10	<0.001	
>4	48 538	51.9	28.2			Ref.	Ref.	
Place of delivery								
Home	35782	37.9	43.2	<0.001	2.57	2.49, 2.65	<0.001	
Health facility	58 627	62·1	21.9			Ref.	Ref.	
Mode of delivery								
Spontaneous vaginal delivery	91 196	<u>95</u> .8	32.4	<0.001		Ref.	Ref.	
Caesarean section	3972	4.2	29.1		1.05	0.98, 1.13	0.199	
Birth status						,		
Single birth	93644	98·2	32.1	<0.001		Ref.	Ref.	
Multiple birth	1704	1.8	39.1		1.18	1.06, 1.31	0.003	

PLF, prelacteal feeding; Ref., reference category.

+Based on pooled sample weights, derived from women's individual weights and population size of women aged 15-49 years in the respective countries. $\ddagger P$ value was based on Pearson's χ^2 .

^{*}Unweighted.

Country	Milk other than breast milk* (%)	Plain water* (%)	Sugar or glucose water* (%)	Gripe* (%)	Honey* (%)
Burkina Faso (<i>n</i> 5911)	0.8	29.1	4.2	0.8	0
Benin (<i>n</i> 4810)	1.7	10.9	4.7	1.9	0.2
Burundi (n 3063)	2.8	1.4	2.0	0.4	0.2
Democratic Republic of the Congo (<i>n</i> 6987)	1.1	4.4	4.8	0.3	0
Congo Brazzaville (n 3203)	1 4·4	18.6	4.5	0.1	_
Côte d'Ivoire (n 2872)	1.6	58.8	2.2	0.2	2.2
Ethiopia (<i>n</i> 4321)	4.7	5.3	3.5	0.1	0.1
Ghana (<i>n</i> 2225)	1.1	7.4	0.8	0.4	0
Gambia (<i>n</i> 3298)	1.4	10.5	4.2	0.1	2.3
Guinea (<i>n</i> 2739)	3.4	34.8	13.6	2.1	0.6
Kenya (<i>n</i> 3495)	2.2	5.9	4 ⋅ 1	0.6	0.1
Liberia (<i>n</i> 2586)	0.8	5.3	3.1	1.1	0
Mali (<i>n</i> 3856)	2.3	10.5	4.0	1.6	1.7
Malawi (<i>n</i> 7535)	0.4	0.5	0.1	0.5	0
Mozambique (n 4780)	0.9	3.6	0.1	-	0.1
Nigeria (<i>n</i> 11 809)	10.7	53·1	5.3	1.9	1.7
Niger (<i>n</i> 5047)	1 4·4	23.0	14·3	0.3	0.8
Namibia (<i>n</i> 1854)	4.0	2.1	0.4	0⋅8	0
Sierra Leone (n 4589)	3.8	17.5	1.6	0.7	0
Togo (<i>n</i> 2619)	1.8	5.9	3.0	0.4	0.4
Zambia (<i>n</i> 4818)	1.0	0.9	1.2	0	0
Zimbabwe (<i>n</i> 2363)	3.4	7.1	0.3	0.4	0
All†	5.0	22.1	4.1	NR	NR

Table 4 Distribution of prelacteal feeds in twenty-two sub-Saharan African countries, 2010 to 2014

NR, not reported due to missing responses in some countries.

*Individual countries' sample weights,

†Based on pooled sample weights, derived from women's individual weights and population size of women aged 15–49 years in the respective countries.

highest household wealth quintile. Mothers with 1st birth rank had 25% higher odds of giving prelacteal feeds compared with mothers with \geq 4th birth rank and preceding birth interval > 24 months. Also, compared with mothers with \geq 4th birth rank and preceding birth interval > 24 months, mothers with \geq 4th birth rank and shorter preceding birth interval of \leq 24 months had higher odds of giving prelacteal feeds. There was a small positive association between PLF and having a male child compared with having a female child. Mothers who perceived their child as average or small were found to be more likely to give prelacteal feeds compared with mothers who perceived the size of their child at birth to be large.

Mothers with no ANC visits and mothers with 1–3 ANC visits had 34 and 11% higher odds of giving prelacteals feeds, respectively, compared with mothers who had ≥ 4 ANC visits. With regard to place of delivery, mothers who delivered at home had higher odds of giving prelacteal feeds compared with mothers who delivered in the hospital. The study findings, in addition, revealed that mothers who delivered via caesarean section had 2.25 times the odds of giving prelacteal feeds compared with mothers. Furthermore, mothers with multiple births had 20% higher odds of giving prelacteal feeds compared with mothers with single births.

At the country level, higher total health expenditure as a percentage of gross domestic product was associated with lower PLF rate.

Country-level variations

The intra-country correlation was estimated to be 29.0% in model 0. However, after controlling for sociodemographic, clinical and contextual country-level factors (model 2), approximately 19.0% of the total unexplained variation of PLF rates could be attributed to unobserved country-level factors. Figure 1 shows the simultaneous CI of country-level residuals in the null model (model 0). Mothers from Côte d'Ivoire, Nigeria, Guinea, Niger, Congo Brazzaville, Burkina Faso and Ethiopia had significantly higher likelihood of giving prelacteal feeds compared with mothers from Benin, Gambia, Kenya, Ghana, Togo, Zimbabwe, Namibia, Democratic Republic of the Congo, Liberia, Burundi, Mozambique, Zambia and Malawi. Figure 2 shows corresponding results from model 1, which controlled for sociodemographic factors. Mothers from Côte d'Ivoire, Nigeria, Namibia, Congo Brazzaville, Guinea and Sierra Leone had significantly higher likelihood of PLF compared with mothers from Mali, Ghana, Liberia, Democratic Republic of the Congo, Benin, Zambia, Malawi and Mozambique. As shown in Fig. 3, further adding clinical variables to the model (model 2) led to the following changes: mothers from Côte d'Ivoire, Congo Brazzaville, Namibia, Burkina Faso, Nigeria and Guinea had significantly higher likelihood of giving prelacteal feeds compared with mothers from Mali, Ghana, Democratic Republic of the Congo, Togo, Liberia, Benin, Ethiopia, Zambia, Malawi and Mozambique.

Table 5 Multilevel logistic regression analysis of prelacteal feeding in twenty-two sub-Saharan African countries. 2010 to 201
--

È
9
S
8

	Model 0			Model 1			Model 2		
	OR	95 % CI	P value	OR	95 % CI	P value	OR	95 % CI	P value
Fixed effects, constant Sociodemographic characteristics	0.22	0.14, 0.36	<0.001	2.08	0.49, 8.80	0.320	2.65	0.47, 15.4	0.270
Mother's age at birth (years)									
≤19					Ref.	Ref.		Ref.	Ref.
20-34				0.85	0.81, 0.90	<0.001	0.88	0.83, 0.93	<0.001
≥35				0.90	0.83, 0.97	0.007	0.93	0.86, 1.00	0.061
Mother's education									
No education				1.43	1.35, 1.51	<0.001	1.22	1.15, 1.29	<0.001
Primary				1.17	1.11, 1.23	<0.001	1.09	1.03, 1.16	0.002
Secondary or above					Ref.	Ref.		Ref.	Ref.
Mother's occupation									
Non working					Ref.	Ref.		Ref.	Ref.
Working				0.99	0.95, 1.03	0.618	1.02	0.98, 1.06	0.393
Wealth index									
Lowest				1.13	1.05, 1.22	0.001	0.95	0.88, 1.03	0.209
Second				1.03	0.96, 1.11	0.399	0.91	0.85, 0.98	0.014
Middle				0.94	0.87, 1.00	0.059	0.87	0.81, 0.93	<0.001
Fourth				0.92	0.86, 0.98	0.012	0.90	0.84, 0.96	0.001
Highest					Ref.	Ref.		Ref.	Ref.
Place of residence					D (Б <i>(</i>		P (- <i>(</i>
Urban				4.00	Ref.	Ref.		Ref.	Ref.
Rural				1.08	1.03, 1.14	0.003	1.00	0.95, 1.05	0.953
Combined birth rank and interval							4.05		
1st birth rank				1.18	1.11, 1.25	<0.001	1.25	1.17, 1.33	<0.001
2nd–3rd birth rank, ≤24 months				1.03	0.95, 1.11	0.488	1.03	0.95, 1.12	0.415
2nd–3rd birth rank, >24 months				0.96	0.92, 1.01	0.109	0.98	0.94, 1.03	0.454
\geq 4th birth rank, \leq 24 months				1.10	1.03, 1.18	0.005	1.08	1·00, 1·15	0.040
≥4th birth rank, >24 months					Ref.	Ref.		Ref.	Ref.
Sex of child					Def	D-4		Def	Def
Female				1.04	Ref.	Ref. 0⋅015	1.04	Ref.	Ref. 0⋅027
Male Child's size at hirth				1.04	1.01, 1.08	0.015	1.04	1.00, 1.08	0.027
Child's size at birth				1.11	1.06, 1.15	<0.001	1.09	1.05, 1.13	<0.001
Average Small				1.37	1.30, 1.44	<0.001 <0.001	1.09	1.25, 1.38	<0:001 <0:001
Large				1.37	Ref.	Ref.	1.31	Ref.	Ref.
Clinical factors					nei.	nel.		nei.	nei.
No. of antenatal care visits									
							1.34	1.26, 1.42	<0.001
1–3							1.11	1.06, 1.16	<0.001
≥4							1.11	Ref.	Ref.
Place of delivery								nei.	nei.
Home							1.78	1.70, 1.87	<0.001
Health facility							170	Ref.	Ref.
Mode of delivery									
Spontaneous vaginal delivery								Ref.	Ref.
Caesarean section							2.25	2.06, 2.46	<0.001
Birth status								,	<0.001 Ref.
Single birth								Ref.	Ref.
Multiple birth							1.20	1.05, 1.38	0.008
Contextual factors – country								, ·	
Total health expenditure (% of GDP)				0.80	0.67, 0.95	0.013	0.82	0.69, 0.97	0.023
Female literacy rate				0.98	0.96, 0.99	0.002	0.98	0.96, 1.00	0.050
Proportion with health facility delivery							0.99	0.96, 1.01	0.275
Random effects, variance and se								,	0.050 0.275
Country, constant	1.347	0.406		0.784	0.238		0.767	0.233	

GDP, gross domestic product; Ref., reference category.

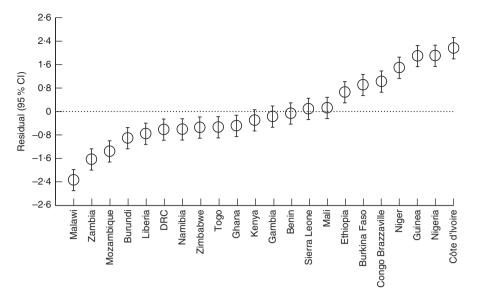


Fig. 1 Country-level variation in prelacteal feeding in twenty-two sub-Saharan African countries, 2010 to 2014: residual (°) and simultaneous 95 % CI (represented by vertical bars) of country-level effects from the multivariable model with no explanatory variables, only the random country effect included (model 0; DRC, Democratic Republic of the Congo)

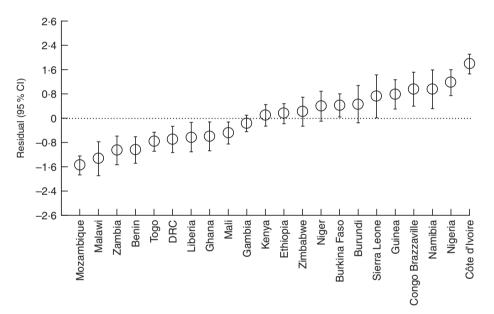


Fig. 2 Country-level variation in prelacteal feeding in twenty-two sub-Saharan African countries, 2010 to 2014: residual (°) and simultaneous 95% CI (represented by vertical bars) of country-level effects from the multivariable model controlling for sociodemographic characteristics (model 1; DRC, Democratic Republic of the Congo)

Discussion

The main objective of the present paper was to provide an overall view of the general pattern of PLF in SSA. We observed that in spite of the negative impact of PLF on the growth and development of children, it still remains widely practised in SSA with an overall prevalence of 32.2% in the current study. Our observed prevalence is slightly lower than the overall prevalence of PLF in seven Latin American and Caribbean countries which was reported to be $32.8\%^{(23)}$. Across countries in SSA, PLF

varied from 67.0% in Côte d'Ivoire to 2.5% in Malawi. Studies done in Asian countries reported a PLF prevalence of 26.5% in Nepal⁽¹⁰⁾ and 12.3% in Timor-Leste⁽²⁴⁾, while in Latin American countries PLF prevalence reportedly varied from 17.6% in Guiana to 55.0% in Dominican Republic⁽²³⁾.

The commonest prelacteal feeds in SSA were plain water, milk other than breast milk and sugar or glucose water. In a previous single-country study done in Egypt, the commonest prelacteal feeds were sugar/glucose water, infant formula and herbs/decoction⁽²⁵⁾, while honey was

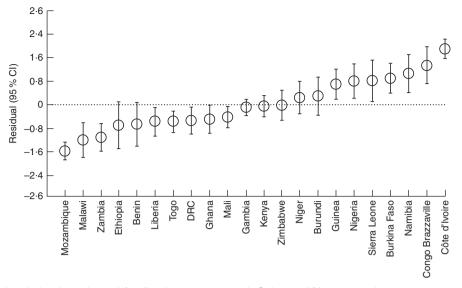


Fig. 3 Country-level variation in prelacteal feeding in twenty-two sub-Saharan African countries, 2010 to 2014: residual (°) and simultaneous 95% CI (represented by vertical bars) of country-level effects from the multivariable model controlling for sociodemographic characteristics and clinical factors (model 2; DRC, Democratic Republic of the Congo)

the most administered prelacteal feed in Bangladesh⁽²⁶⁾. Sociocultural factors such as beliefs reportedly affect breast-feeding practices according to previous studies^(10,15,25,26); thus the differences in the prevalence and types of prelacteal feeds among countries could be attributed to differences in culture and local beliefs and availability of different feeds.

The analysis presented here reveals that the significant predictors of PLF in SSA were mother's age at birth, mother's education, household wealth index, combined birth rank and interval, ANC visits, place of delivery, mode of delivery, birth status, and child's sex and size at birth; in addition, total health expenditure also affected PLF rates.

From our study, it is evident that maternal age at birth had a role in PLF rates: according to our results, mothers in the age group 20–34 years were less likely to give prelacteal feeds than mothers in the age group \leq 19 years. Our finding is in consonance with studies done in India⁽²⁷⁾ and Bangladesh⁽²⁸⁾, which also indicated that younger mothers gave more prelacteal feeds. This finding could be partly attributed to the fact that younger mothers might lack the required experience to practise appropriate infant feeding.

In agreement with a previously published study in Nepal⁽¹⁰⁾, mother's education showed an increasing risk of PLF with decreasing educational level in our study. Skafida⁽²⁹⁾ noted that longer time spent in formal education makes mothers better equipped to educate themselves on topics such as infant nutrition and make them more aware of and prone to respond to recommendations regarding optimum breast-feeding. This could explain the low rates of PLF observed among mothers with higher educational status in the current study.

Household wealth index also emerged as a significant predictor of PLF in our study. Mothers belonging to the second, middle and fourth quintiles were less likely to give prelacteal feeds than mothers belonging to the highest quintile. Our finding is similar to other studies which showed the protective effect that lower economic status has on prelacteal feeding^(10,16). It may be theoretically possible that families belonging to the highest wealth quintile may have easy access to other expensive breast-feeding alternatives which might indirectly influence their choice of PLF⁽²⁷⁾.

We further observed that mothers with 1st birth rank were more likely to give prelacteal feeds than mothers with \geq 4th birth rank and preceding birth interval > 24 months. A possible explanation for this finding is that, compared with multiparas, first-time mothers have less skill and knowledge on newborn care and proper infant feeding practice⁽¹⁰⁾. The present study results in addition revealed that mothers with \geq 4th birth rank and preceding birth interval \leq 24 months were more likely to give prelacteal feeds than mothers with \geq 4th birth rank and preceding birth interval >24 months. This association could result from the mother's perception of being undernourished due to previous pregnancy and the short interval may influence her choice of infant feeding method; in addition, short interval between births has been reported to undermine the quality of child care vis-à-vis the child's nutrition⁽³⁰⁾.

Consistent with the results of previous studies^(10,11), we showed increasing risk of PLF with decreased number of ANC visits. We did not find this surprising as ANC visits enable mothers to have better access and exposure to health information and educational materials regarding optimal breast-feeding.

We found delivery at home to be associated with higher odds of PLF compared with health facility delivery, which is consistent with the results of some studies conducted in the past^(12,27,31). Mothers who give birth in a health facility are likely to be advised by health professionals about the risks associated with PLF⁽¹²⁾.

There is evidence in the public health literature documenting a positive association between caesarean section and suboptimal breast-feeding^(25,32). In a study involving seven Latin American and Caribbean countries, delivery by caesarean section was associated with significantly higher odds of introducing prelacteal feeds in all countries⁽²³⁾. In consonance, we also found that caesarean section contributed to high rates of PLF, which could be explained in part by mothers' common concern that the antibiotics they receive during their care could harm their infants and the pain and discomfort associated with caesarean section⁽³²⁻³⁴⁾.

With regard to birth status, mothers with multiple births were more likely to give prelacteal feeds than mothers with singleton births. Yokoyama *et al.*⁽³⁵⁾ and Ford *et al.*⁽³⁶⁾ reported that establishment of breast-feeding after multiple births is extremely difficult. Possible reasons could include that the mother simply does not want to breast-feed, maternal or infant illness, perception of insufficient milk supply and not enough time⁽³⁷⁾.

We found a gender bias in terms of PLF, although some studies have indicated that the child's sex is not statistically associated with PLF^(38,39). Our study observed that mothers with a male child were more likely to give prelacteal feeds. Possible reasons for this finding could be the mothers' perception that breast milk alone might not meet the higher nutritional needs of male babies and the preference that might be given to male children in terms of care. However, this finding warrants further investigation to understand the beliefs and sociocultural factors leading to this gender difference.

The current study showed that mothers who perceived their infant to be average or small in size at birth were more likely to introduce prelacteal feeds than mothers who perceived their infants to be large. This result is in agreement with studies from Ethiopia⁽¹¹⁾, Egypt⁽²⁵⁾ and Timor-Leste⁽²⁴⁾. It could be due to the misperception by mothers that their newborns of lower size birth could benefit from feeding with feeds other than breast milk and/or misperception that breast milk alone cannot meet the nutritional needs of newborns⁽¹¹⁾.

Our study showed significant variations in PLF rates across countries in SSA. After taking into account all study covariates, 19.0% of the total unexplained variation in the risk of PLF could be attributed to unobserved country-level factors. Some other variables such as implementation level of the Baby-Friendly Hospital Initiative, maternal decision value and sociocultural variables unaccounted for in the study might have an additional effect. In addition, after controlling for all study covariates, mothers from countries like Côte d'Ivoire and Congo Brazzaville had significantly higher likelihood of giving PLF compared with mothers from countries like Malawi and Mozambique. The higher likelihood of PLF in the former countries may partly be attributed to those countries having a higher proportion of mothers in the higher-risk subgroups with respect to sociodemographic, antenatal and post-natal characteristics.

Study limitations

Our study has some limitations. First, the data set we used is cross-sectional and is subject to recall bias. Also due to the cross-sectional nature of the data, caution must be exercised in making causal influence of the identified determinants of PLF. Although we controlled for potential confounding variables, there may have been confounding by other unknown factors and known factors not included in the study such as culture and beliefs. There also may have been residual confounding from the variables we included in our multivariable analysis. For instance, residual confounding may have occurred due to difficulties in measuring socio-economic status across different settings.

Conclusion

The prevalence of PLF in SSA was observed to be high and there were differences in PLF rates among countries which is a product of the variations in availability of health facilities, demographic and socio-economic status. This constitutes a very important issue in the SSA political setting. To improve optimal breast-feeding in SSA, interventions aimed at decreasing PLF rates should target the at-risk sub-population groups discovered in our study.

Acknowledgements

Financial support: This work was supported by the Hacettepe Scientific Research Projects Coordination Unit (grant number 9862). The funder had no role in the design, analysis or writing of this article. Conflict of interest: None. Authorship: A.S.B. and H.O. planned the study; A.S.B. wrote the manuscript; H.O. made contributions to the interpretation of results and revised the manuscript; both authors read and approved the final version. Ethics of human subject participation: The study was approved by the Ethics Committee of ICF International at Calverton, MD, USA and by the National Ethics Committee of the various countries involved in the study. Permission to use and analyse the data set was obtained by registering the study on the Demographic and Health Survey (DHS) website. Being an analysis of secondary data, the study was conducted with all participant identifiers removed.

References

 World Health Organization (2003) The global strategy for infant and young child feeding. http://www.who.int/nutrition/ publications/infantfeeding/9241562218/en/ (accessed March 2016).

- World Health Organization (2008) Indicators for assessing infant and young child feeding practices. Part 1: Definitions. http://whqlibdoc.who.int/publications/2008/9789241596664_ eng.pdf (accessed March 2016).
- 3. UNICEF (2008) Early Childbood Development: The Key to a Full and Productive Life. New York: UNICEF.
- World Health Organization (2009) Global Health Risks: Mortality and Burden of Disease Attributable to Selected Major Risks. Geneva: WHO.
- World Health Organization (2016) Infant and young child feeding. http://who.int/mediacentre/factsheets/fs342/en/ (accessed June 2016).
- 6. Mullany LC, Katz J, Li YM *et al.* (2008) Breast-feeding patterns, time to initiation, and mortality risk among newborns in southern Nepal. *J Nutr* **138**, 599–603.
- 7. Hajeebhoy N, Nguyen PH, Mannava P *et al.* (2014) Suboptimal breastfeeding practices are associated with infant illness in Vietnam. *Int Breastfeed J* **9**, 12.
- 8. Edmond KM, Kirkwood BR, Amenga-Etego S *et al.* (2007) Effect of early infant feeding practices on infection-specific neonatal mortality: an investigation of the causal links with observational data from rural Ghana. *Am J Clin Nutr* **86**, 1126–1131.
- 9. World Health Organization, Regional Office for Africa (2015) Child health. http://www.afro.who.int/en/clustersa-programmes/frh/child-and-adolescent-health/programmecomponents/child-health.html (accessed June 2016).
- Khanal V, Adhikari M, Sauer K *et al.* (2013) Factors associated with introduction of prelacteal feeding in Nepal. Findings from the Nepal Demographic and Health Survey. *Int Breastfeed J* 8, 9.
- Belachew AB, Kahsay AB & Abebe YG (2016) Individual and community-level factors associated with introduction of prelacteal feeding in Ethiopia. *Arch Public Health* 74, 6.
- 12. Legesse M, Demena M, Mesfin F *et al.* (2014) Prelacteal feeding practices and associated factors among mothers of children aged less than 24 months in Raya Kobo district, North Eastern Ethiopia: a cross-sectional study. *Int Breastfeed J* 9, 189.
- Perez-Escamilla R, Segura-Millan S & Canahuati J (1996) Pre-lacteal feeding is negatively associated with breastfeeding outcomes in Honduras. J Nutr 126, 2765–2773.
- Moore ER, Anderson GC, Bergman N et al. (2012) Early skin-to-skin contact for mothers and their healthy newborn infants. Cochrane Database Syst Rev issue 5, CD003519.
- Rogers NL, Abdi J, Moore D *et al.* (2011) Colostrum avoidance, prelacteal feeding and late breast-feeding initiation in rural Northern Ethiopia. *Public Health Nutr* 14, 2029–2036.
- 16. Raina SK, Vijay M & Gurdeep S (2012) Determinants of prelacteal feeding among infants of RS Pura block of Jammu and Kashmir. *J Family Med Prim Care* **1**, 27–29.
- Lakati AS, Makokha OA, Binns CW *et al.* (2010) The effect of pre-lacteal feeding on full breastfeeding in Nairobi, Kenya. *East Afr J Public Health* 7, 258–262.
- ICF Macro (2016) Demographic and Health Surveys. http:// dhsprogram.com/ (accessed November 2015).
- 19. The World Bank Group (2016) World Bank Open Data. http://data.worldbank.org/ (accessed November 2015).
- United Nations (2016) 2015 Revision of World Population Prospects. http://esa.un.org/unpd/wpp/ (accessed November 2015).

- 21. Hedeker D & Robert G (1996) MIXOR: a computer program for mixed effects ordinal regression analysis. *Comput Methods Programs Biomed* **49**, 157–176.
- 22. Goldstein H & Michael JRH (1995) The graphical presentation of a collection of means. *J R Stat Soc Ser A Stat Soc* **158**, 175–177.
- 23. Boccolini CS, Pérez-Escamilla R, Giugliani ER *et al.* (2015) Inequities in milk-based prelacteal feedings in Latin America and the Caribbean: the role of cesarean section delivery. *J Hum Lact* **31**, 89–98.
- Khanal V, Lee AH, Nunes B *et al.* (2014) Prelacteal feeding of newborns in postconflict Timor-Leste. *J Pediatr Gastroenterol Nutr* 59, 162–166.
- El-Gilany AH & Abdel-Hady DM (2014) Newborn first feed and prelacteal feeds in Mansoura, Egypt. *Biomed Res Int* 2014, 258470.
- Ahmed FU, Rahmani ME & Alam MS (1996) Prelacteal feeding: influencing factors and relation to establishment of lactation. *Bangladesh Med Res Counc Bull* 22, 60–64.
- Roy MP, Mohan U, Singh SK *et al.* (2014) Determinants of pre lacteal feeding in rural northern India. *Int J Prev Med* 5, 658–663.
- Sundaram ME, Labrique AB, Mehra S *et al.* (2013) Early neonatal feeding is common and associated with subsequent breastfeeding behavior in rural Bangladesh. *J Nutr* 143, 1161–1167.
- Skafida V (2009) The relative importance of social class and maternal education for breast-feeding initiation. *Public Healtb Nutr* 12, 2285–2292.
- Dewey KG & Cohen RJ (2007) Does birth spacing affect maternal or child nutritional status? A systematic literature review. *Matern Child Nutr* 3, 151–173.
- Bekele Y, Mengistie B & Mesfine F (2014) Prelacteal feeding practice and associated factors among mothers attending immunization clinic in Harari Region public health facilities, Eastern Ethiopia. Open J Prev Med 4, 529–534.
- 32. Nguyen PH, Keithly SC, Nguyen NT *et al.* (2013) Prelacteal feeding practices in Vietnam: challenges and associated factors. *BMC Public Health* **13**, 932.
- Duong DV, Binns CW & Lee AH (2004) Breast-feeding initiation and exclusive breast-feeding in rural Vietnam. *Public Health Nutr* 7, 795–799.
- 34. Albokhary AA & James JP (2014) Does cesarean section have an impact on the successful initiation of breastfeeding in Saudi Arabia? *Saudi Med J* **35**, 1400–1403.
- Yokoyama Y & Ooki S (2004) Breast-feeding and bottlefeeding of twins, triplets and higher order multiple births. *Nibon Koshu Eisei Zasshi* 51, 969–974.
- Ford RPK, Mitchell EA, Scragg R et al. (1994) Factors adversely associated with breastfeeding in New Zealand. J Paediatr Child Health 30, 483–489.
- 37. Addy HA (1975) The breast-feeding of twins. *J Trop Pediatr Environ Child Health* **21**, 231–239.
- Sadhasivam M & Kanagasabapathy S (2015) Pre lacteal feeding practice among rural mothers in Tamilnadu – a questionnaire based study. *Int J Biomed Adv Res* 6, 484–487.
- Nigus B, Henok K, Mussie M *et al.* (2016) Factors associated with prelacteal feeding in North Eastern Ethiopia: a community based cross-sectional study. *Int Breastfeed J* 11, 13.